



## **Smarty Ants at Home**

**Printable Activities for Young Readers** 

### **First Grade**

Level 8: Word Families, Soft 'c' & 'g' (bang, think, cent, giant)







## Smarty Ants at Home Tips for Parents

#### Welcome to Smarty Ants at Home!

We understand how challenging it can be when your young child can't go to school for extended periods of time. However, your child does not need to stop learning just because school isn't in session! We're here to make it easier to help your child stay engaged in learning even when stuck at home. To help you manage this time, we're providing you with this packet of printable early reading resources to help your child continue to strengthen her reading skills for the next few weeks.

#### **Getting Started**

Select the packet that most closely matches your child's current grade and skill level. Look through the packet to make sure it's a good match for your child. Then, print off the pages you'd like your child to work on! You can print the entire booklet at once or just print one lesson at a time. Do whatever works best for your family.

Your booklet will contain some or all of the following activities, depending on the packet selected:

- Guided Practice Activities
- Resource Cards
- Story Printouts
- Oral Reading Activity (second grade only)
- Writing Prompt (second grade only)
- Hands-on Science Activities (second grade, Science curriculum only)

Find a quiet time and a good workspace so your child can focus. Depending on the age and attention span of your child, she may be able to work independently or you may need to join her and help provide guidance. Keep in mind that it's more fun to work together! Use the Resource Cards to review the letters/concepts together and review any writing prompts she has responded to. Make sure to provide positive feedback throughout to keep your child engaged and encouraged.

Once your child has completed the materials in the packet, have her show you her work! Ask her a few questions to help her review. Then, have her read you the story from the lesson. You may also want to extend the fun with some hands-on activities! Active learning with games, puzzles, and craft activities help children make deeper connections to learning and help them retain more of what they've learned. Use the **Hands-On Activities** booklet on the website to find lots of fun activities that can be easily done with common household or office items.

#### Have Fun!

To help your child progress in her reading skills, we recommend at least three lessons per week. Be sure to spread these activities out over a few days. We understand how challenging this temporary change in routine can be for you and your child. We hope that these materials help you to enjoy the time working and playing with your child!





#### LEVEL 8 PREVIEWING THE LEVEL



#### **Main Concept**

Common word endings The alternate sound for c The alternate sound for g

### **Additional Concepts**

Practice with High Frequency Words such as buy, also, were, kinds, something and away

#### **Details**

Level 8 is composed of 4 lessons in which students are introduced to the common word endings *ing*, *ang*, *ong*, *ung*, *ink*, *ank*, *onk*, and *unk* in words such as *string*, *clang*, *long*, *sung*, *blink*, *bank*, *honk*, and *trunk*. Students also focus on the alternate (soft) sounds for *c* and *g* in words such as *mice* and *age*.

The teaching videos in this level prepare students for exploring these word endings and consonant sounds. Skill-building games and activities help students master the word endings and alternate c and g letter sounds. Progressing through each lesson, students build the new words and reinforce their learning through rhyming games and word matching games and activities.

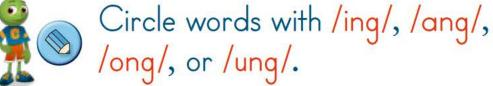
Students complete each lesson by building and reading a story that incorporates the target words. A virtual book and musical DVD are created from each story.





19

/ing/, /ang/, /ong/, /ung/ Letter Sounds





bang

Bing

song

strum

ring



Use letter sounds to complete each word.

- . We will **b** a drum.
- 2. Bikes ping-pong.
- 3. He sings a **S**.





Word Families Word Building Name \_\_\_\_





Complete each word.





























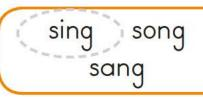
-ing Words Rhyming Name \_\_\_\_\_



Ming's bell goes ding.



Circle the word that rhymes with ding. Write the word in each space.



1. Does Bing love to 311



strung strong string

2. Ming plucks a \_\_\_\_\_

rang ring rung

3. Nan will bring the





Name \_\_\_\_\_

22

Word Families Word Matching



Match the word to the picture.

song

lungs

long

ring

string







© Copyright 2012 Smarty Ants Inc. All rights reserved





### 23

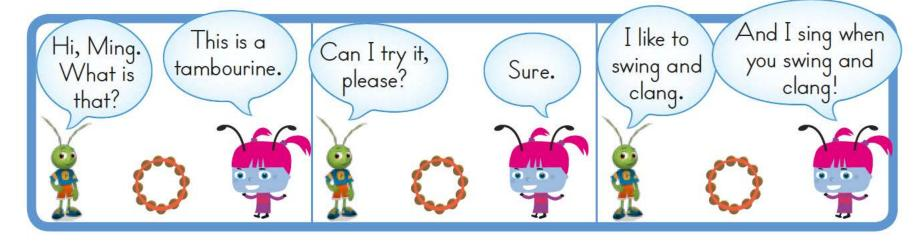
# Level 8 Lesson 43 Word Families

Conversation/Writing

Name \_\_\_\_\_



Read along.



What does Coach like to do with the tambourine? Write your answer.









### Bing Bang Bong

Ant Ьy

New letter sounds: inq, anq, onq, unq

New proper names: Bing, Ming

New words: bell, bong, clang, dang, dings, dongs, hum, hush, long, lungs, packs, ping, plucks, pong, pot, rings, song, string, strum, sung, things, ting, twang

New exceptional words: Ming's, please, tambourine



Ming has a pot she likes to bong. Ming has a pan she likes to bang.



Ming has a lute she likes to strum, and a tambourine to swing and clang.



Bing does not like Ming's dings and dongs.



Bing just wants to play ping pong.



Bing, TING TING, Bing just says, "Hush please, Ming."



string with a TWANG, Bing just yells, "Dang!"



So Ming packs up her things.




Ming starts to hum.






Copyright (c) 2010 - 2012, Smarty Ants, Inc.


### Lesson 43 Resource File: Letter and Letter Combination Cards



### Lesson 43 Resource File: Letter and Letter Combination Cards



### Lesson 43 Resource File: Letter and Letter Combination Cards



Letter Sounds

24



Circle words with /ank/, /ink/, /onk/, or /unk/.



- Use letter sounds to complete each word.
  - . Ron has a **b**
  - 2. Wes has a <u>tr</u>.
  - 3. Don has a horn to h.





Word Families Word Building Name \_\_\_\_\_





Complete each word.



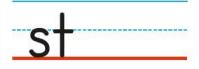



























26

-ink Words Rhyming





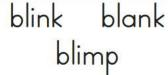
Circle the word that rhymes with rink. Write the word in each space.

. The sink is



stick stir

2. This drink does



3. I can wink and







Word Families Word Matching Name \_\_\_\_





Match the word to the picture.

honk

skunk

drink

bank

trunk









© Copyright 2012 Smarty Ants Inc. All rights reserved

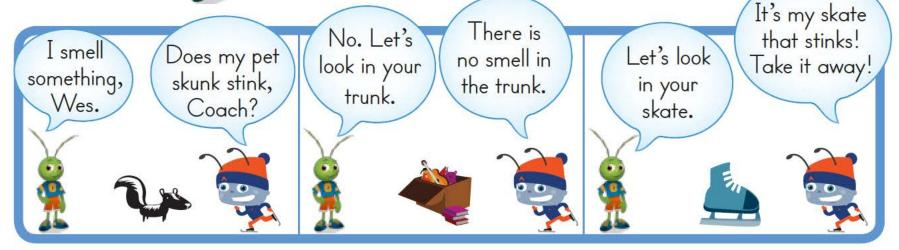


Conversation/Writing

28



Read along.





Where do they look for the smell? Write two sentences.







### The Stink

Ьy Ant

New letter sounds: ink. ank. onk. unk

New proper names: Don, Fink, Ron, Wes

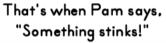
New words: asks, bank, blink, crank, drinks, funk, grins, honk, junk, nods, rank, rink, skate, skunk, slide, smells, spin, stink, stinks, trunk, turn

New exceptional words: away, kinds, something





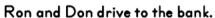






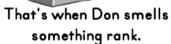
In a blink, Wes and Pam skate away from the rink.













In a blink, Ron and Don drive away from the bank.



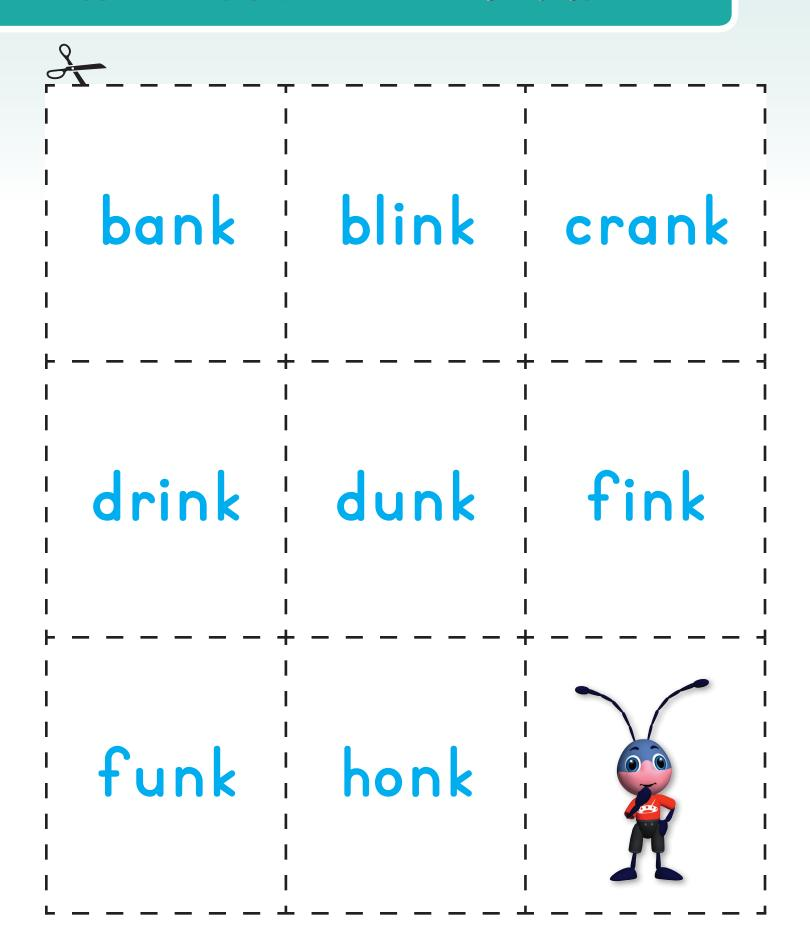
Ben and Tess dig in the trunk.



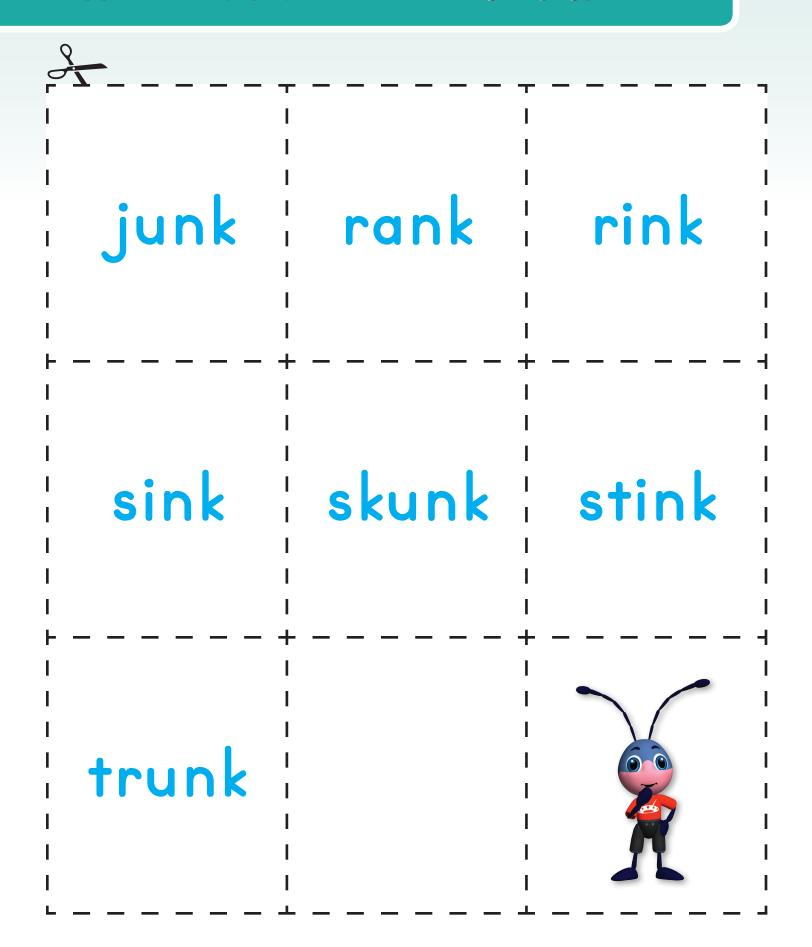




### Lesson 44 Resource File: Word Cards



### Lesson 44 Resource File: Word Cards



Vame			
	K		

29

Soft cLetter Sounds



Circle the words where the c makes the /s/ sound.



- Use letter sounds to complete each word.
  - . He has <u>bra es</u>.
  - 2. Look at the mie.
  - 3. Let's eat some <u>ri e</u>.





Alternate Sounds Word Building Name \_\_\_\_





Complete each word.































31

-ice Words Rhyming



## What is the price of rice?



Circle the word that rhymes with rice. Write the word in each space.

price prize prank

It is twice the



mine mist mice

are nice.

ice it

\_\_\_\_ needs no spice.





Alternate Sounds Word Matching Name \_\_\_\_\_





Match the word to the picture.








dress

braces

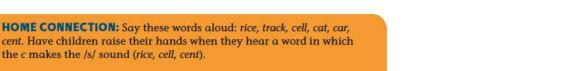














Conversation/Writing



Read along.

Ben, can
I buy one
of your
mice?

Yes. I will give you a good price.

Can I have the one with braces?

Sure. She will have good teeth.

She wears a pink dress.

Yes, and she races around the track quite fast!





Which of the mice will Coach buy? Write a sentence.

- 7.0	
	- 0
10-10-	B-E-W"
	and the same of
	0 0



### The Price of Mice

by \_\_\_\_\_Ant

New letter sound: c

New proper name: -

New words: bent, blush, braces, cars, cell, dress, face, lace, mice, pink, price, quite, races, rice, sets, shrug, since, think, track, twice, wince

New exceptional words: also, asked, buy, call, teeth















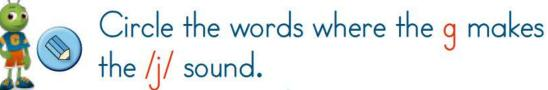






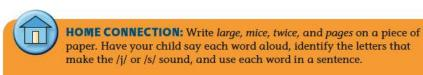
34

Soft gLetter Sounds





- Use letter sounds to complete each word.
  - . The cave has <u>ems</u>.
  - 2. The tigers are hue.
  - 3. The bug is in a <u>ca</u> e.





 $Name_{-}$ 



Alternate Sounds Word Building



Complete each word.









ra e











pa es







-ages Words Rhyming



## Flip the pages on stages.

Circle the word that rhymes with pages. Write the word in each space.

cages caps capes



says same sages

2. The

flip the pages.

stages stands stores

3. Put the cages on the



Alternate Sounds Word Matching Name \_\_\_\_\_





Match the word to the picture.

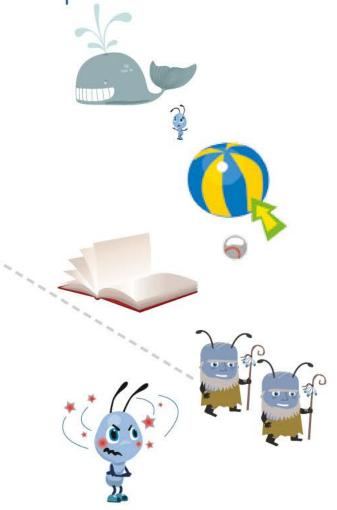
sages

pages

rage

large

huge





© Copyright 2012 Smarty Ants Inc. All rights reserved



Name \_\_\_\_\_

38

Alternate Sounds Conversation/Writing



Read along.

Yes.

Cavemen lived a long time ago, Wes.

Did they have pets? They kept pet bugs in large cages. How did they get from place to place?

Since they had no cars or bikes, cavemen rode on huge tigers.

And they wrote their homework on cave walls!















How did cavemen get from place to place? Write a sentence.

	Commission
C	Seillin .
Milley.	<b>.</b>
1. 6	






### Ages Ago

by \_\_\_\_\_ Ant

New letter sound: q


New proper name: -

New words: age, ages, bikes, cages, cavemen, caves, class, fringe, gems, hems, huge, kept, kids, large, pages, rage, rock, sages, sang, songs, spikes, stages, trips, wise

New exceptional words: ago, caveman, tigers, walls, were, wrote







Cavemen rode tigers with large spikes.



They had fur fringe on their hems.



They had rings with huge gems.



The kids kept pet bugs in cages.



They sat in class with wise sages.



They wrote on cave walls, not on white pages.

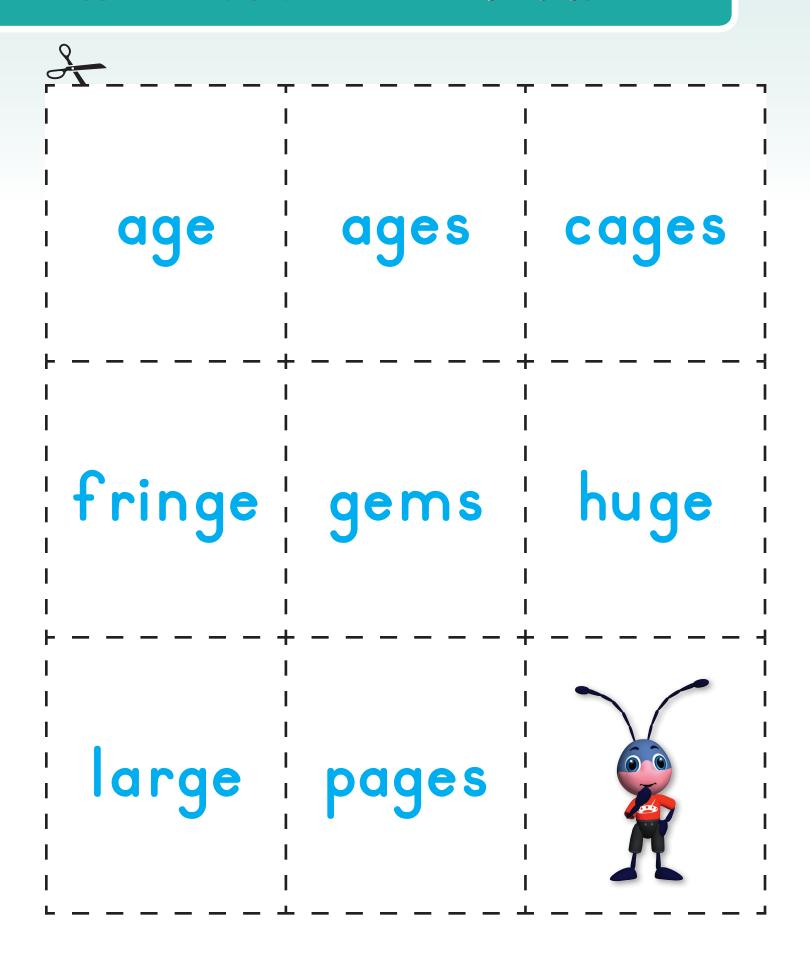


They went on trips to ice caves.





### Lesson 46 Resource File: Word Cards



## Lesson 46 Resource File: Word Cards

sages	stages
+	+
	sages